

Zooplankton community changes on the Canadian northwest Atlantic continental shelves during recent warm years

Catherine L. Johnson¹, Stéphane Plourde², Pierre Pepin³, Emmanuel Devred¹, David Brickman¹, David Hebert¹, Peter S. Galbraith², Eugene Colbourne³

¹ Fisheries and Oceans Canada, Bedford Institute of Oceanography
² Fisheries and Oceans Canada, Institut Maurice-Lamontagne
³ Fisheries and Oceans Canada, Northwest Atlantic Fisheries Centre

Acknowledgements

Benoit Casault, K. Alexandra Curtis, Atlantic Zone Monitoring Program teams and data management groups in the DFO Maritimes, Quebec, and Newfoundland regions, and captains and crew of survey vessels



Zooplankton community structure and change



Marine zooplankton community structure is an **emergent property** of interactions among

- Upstream supply: circulation and species composition and abundance
- Transport pathways
- Vertical migration behavior
- Time and space varying production, growth, and development
- Time and space varying mortality

Presentation Objectives

Characterize dominant patterns in the Canadian NW Atlantic shelf zooplankton community and response to recent environmental changes

Canadian NW Atlantic shelf zooplankton community

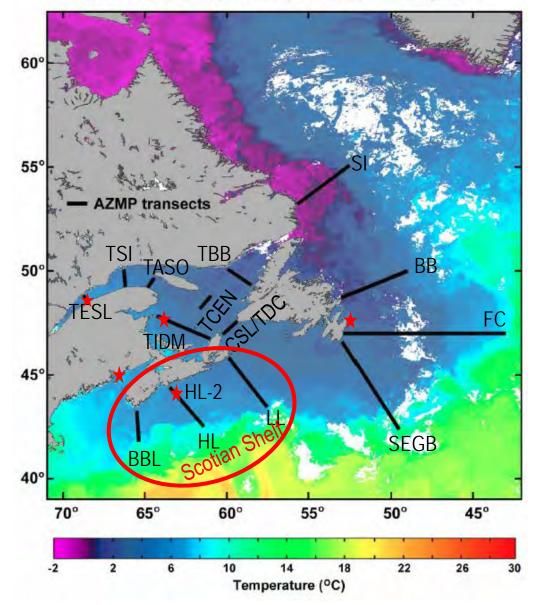
- 1999-2011 copepod community composition
- 1999-2011 zooplankton community spatial pattern
- Temperature trends
- Changes in dominant taxa and groups in the 2010s

Scotian Shelf region copepod community

- Changes in diversity
- Changes in rank abundance and biomass

Atlantic Zone Monitoring Program Domain

MODIS Sea Surface Temperature, 1-15 May 2010





Vertical ring net

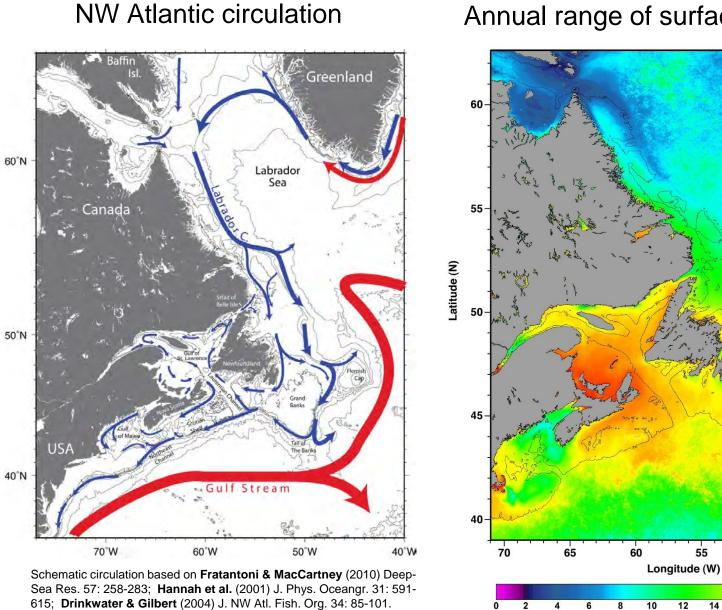
- ³⁄₄ m diameter
- 200 µm mesh
- Towed from nearbottom or 1000 m to surface

CTD and rosette

 Temperature, salinity, oxygen, nutrients, chlorophyll...

- Sections sampled 2X / year since 1999
- High frequency stations sampled 1-2X / month

Northwest Atlantic shelf system



Annual range of surface temperature

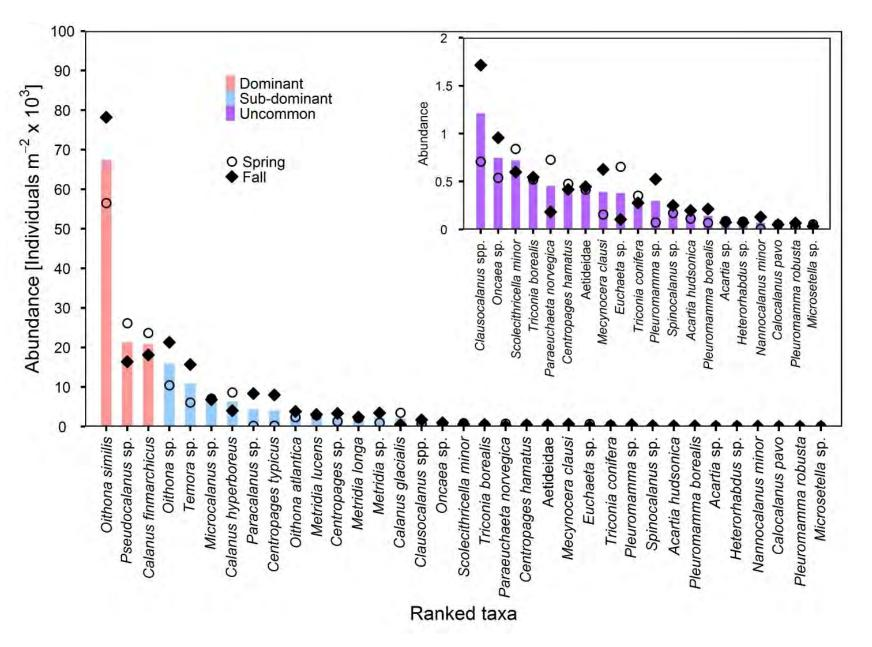
Temperature Range (°C)

Rank abundance of NW Atlantic shelf copepods, 1999-2011

Copepods were divided into dominant, subdominant, uncommon, and rare taxa based on occurrence and relative abundance thresholds

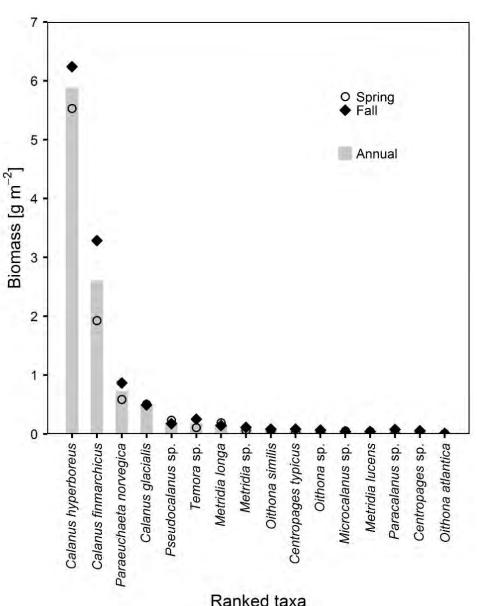
- Dominants (3) are **ubiquitous**
- Distributions of 12 subdominants show habitat associations, e.g.,
 -shallow banks
 -deep shelf water and latitudinal gradients
- Many of the 20 uncommon taxa are associated with marginal habitats:
 - -slope water
 - -nearshore
 - -deep water

Johnson, Pepin, Casault, Harvey (in prep.) NW Atlantic zooplankton atlas



Rank biomass of dominant and subdominant copepods plus large, uncommon species *Paraeuchaeta norvegica*,1999-2011

- Calanus species were biomass dominants
- *P. norvegica* was also in the top four copepods ranked by biomass
- Small-sized dominant copepods make up a small fraction of community biomass despite their high abundance



Copepod biomass estimated from published length and length-dry weight relationships

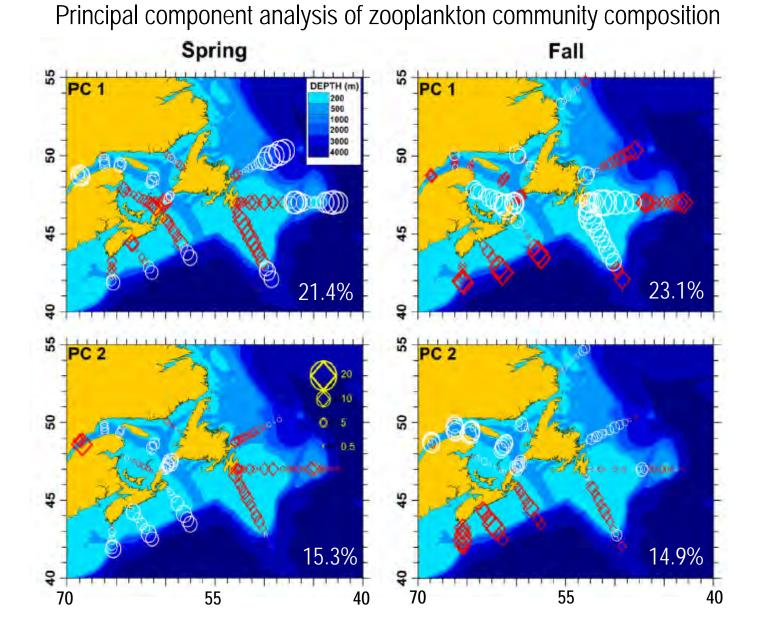
Spatial zooplankton community pattern, 1999-2011

• The dominant mode of community spatial variation in both spring and fall is associated with depth –

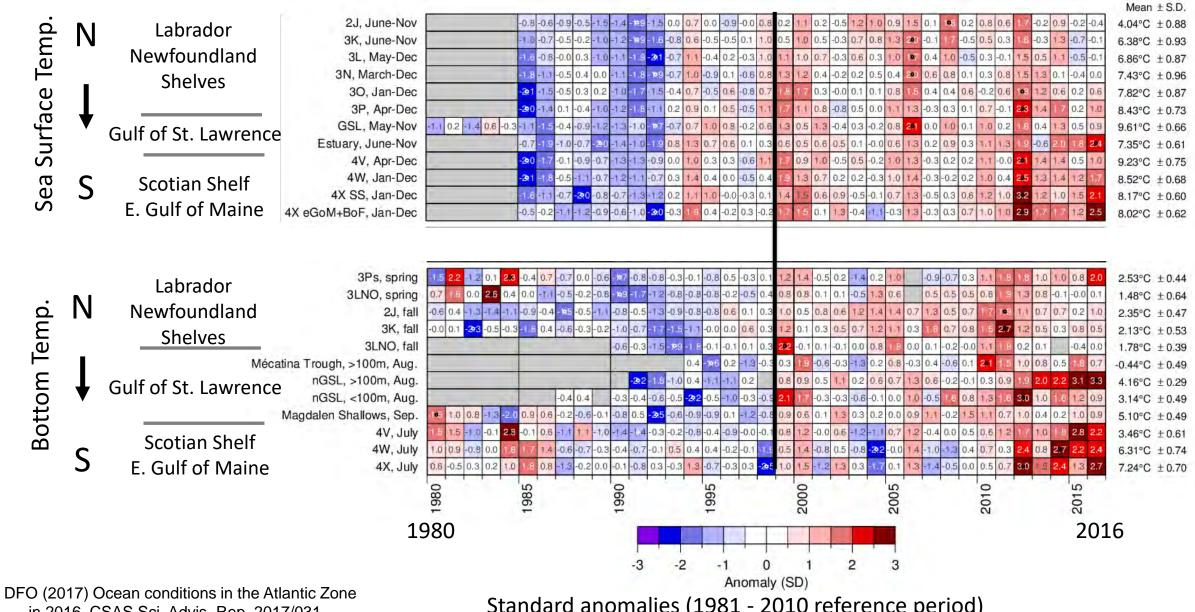
shallow and shelf community vs. deep-water and offshore species

- Influence of fall slope water intrusion is evident on the western Scotian Shelf
- •The second mode of community spatial variation reflects latitudinal (fall) or along-shelf (spring) environmental gradients

Pepin, Johnson, Harvey, et al. (2015) A multivariate evaluation of environmental effects on zooplankton community structure in the western North Atlantic Progr. Oceanogr. 134:197-220



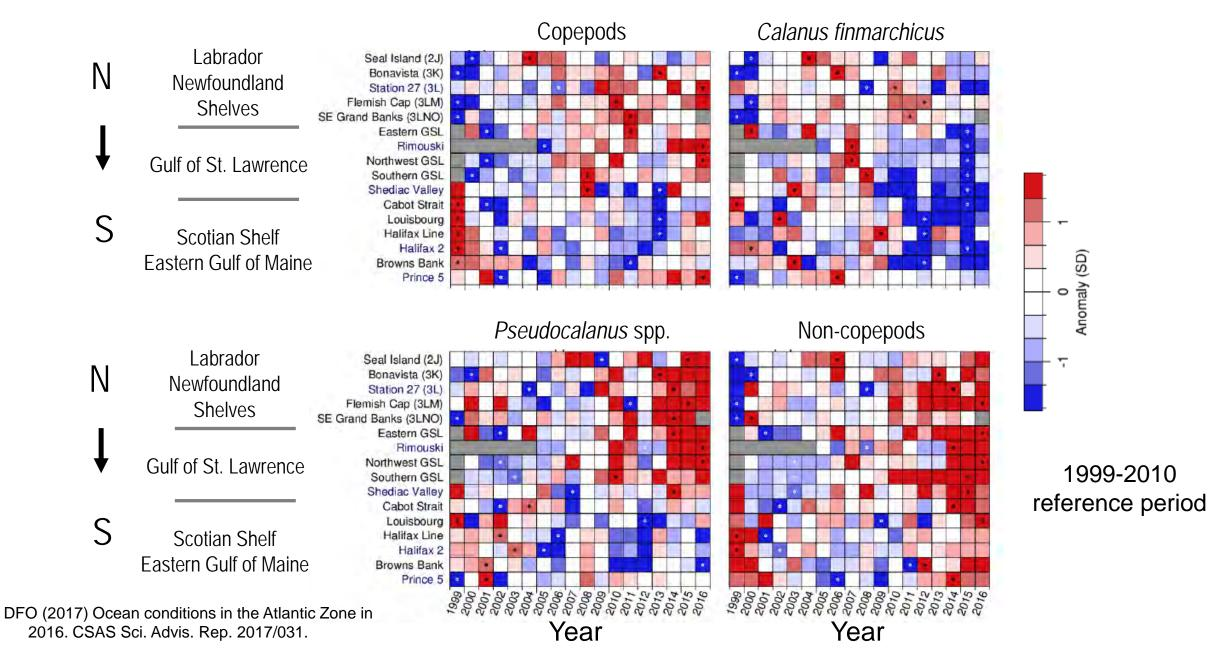
Canadian northwest Atlantic temperature anomaly trends



in 2016. CSAS Sci. Advis. Rep. 2017/031

Standard anomalies (1981 - 2010 reference period)

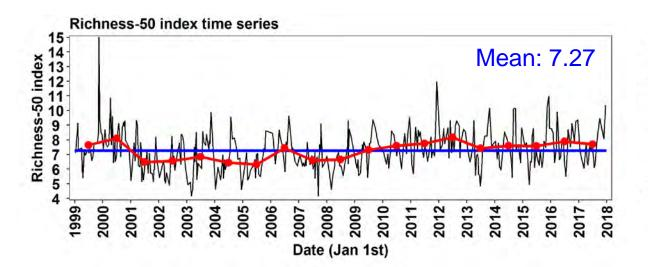
Abundance anomalies in dominant NW Atlantic taxa and groups

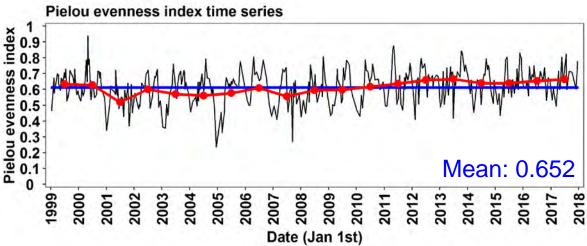


Central Scotian Shelf (Halifax-2) copepod richness and evenness

Species Richness







Correlation with environmental metrics

Metric	р	r ²
Temperature (0-50 m)	<0.001	0.647
Bottom temperature	<0.001	0.541
Stratification	0.057	0.196

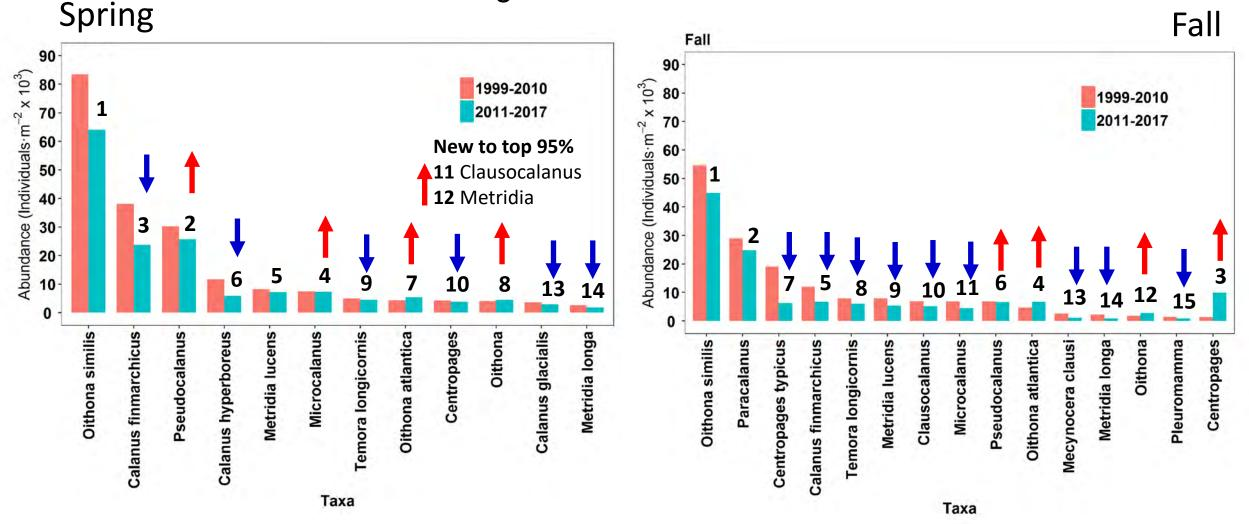
Correlation with environmental metrics

Metric	р	r ²
Temperature (0-50 m)	0.0014	0.457
Bottom temperature	<0.001	0.515
Stratification	0.012	0.319

Richness and evenness metrics based on adult copepods

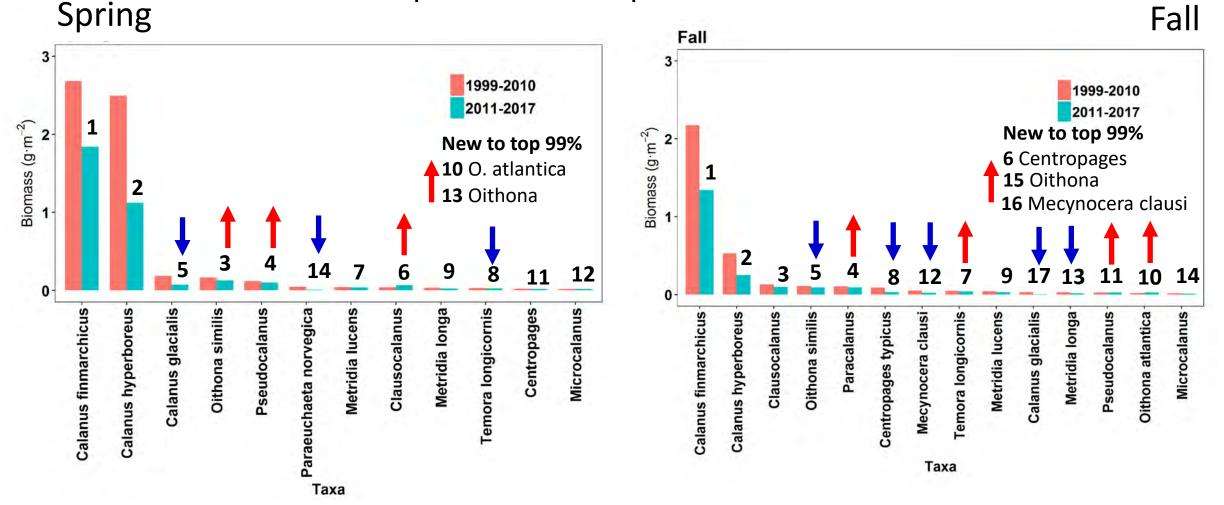
Changes in Scotian Shelf copepod rank **abundance** (top 95%) between 1999-2010 and 2011-2017

- Abundance of dominant species has declined
- Moderate changes in rank order in both seasons



Changes in Scotian Shelf copepod rank **biomass** (top 99%) between 1999-2010 and 2011-2017

- Biomass of dominant species has declined
- Calanus species retain top two ranks in both seasons



Conclusions

- The Canadian NW Atlantic shelf copepod community exhibits relatively strong, recurring annual and spatial variability patterns
- Abundances of dominant species and groups have shown persistent, large scale changes on the NW Atlantic shelves since about 2010-2012
- On the Scotian Shelf in the 2010s, the copepod community shifted toward:
 - Lower abundance and biomass of dominant species, especially *Calanus*
 - Higher species richness and evenness
 - Moderate changes in rank abundance
 - Moderate changes in rank biomass

Implications of recent warm conditions

- Abundances of regional "immigrant" species are strongly related to shifts in water mass contributions.
 - -e.g. Arctic Calanus vs. warm-water offshore copepods on Scotian Shelf
- Calanus species responses are more complex although a decline was observed, interactions of diapause timing and vertical migration with shelf circulation and spring bloom timing may mitigate impact of warming in some areas.
- Shifts in the developmental stage ratios of some small copepod species suggest changes in timing of seasonal production cycle.
- Community changes suggest a potential shift in energy pathways for primary production in recent warm years, with production possibly consumed by smaller copepods and greater transport to deep water.

Thank you for your attention

